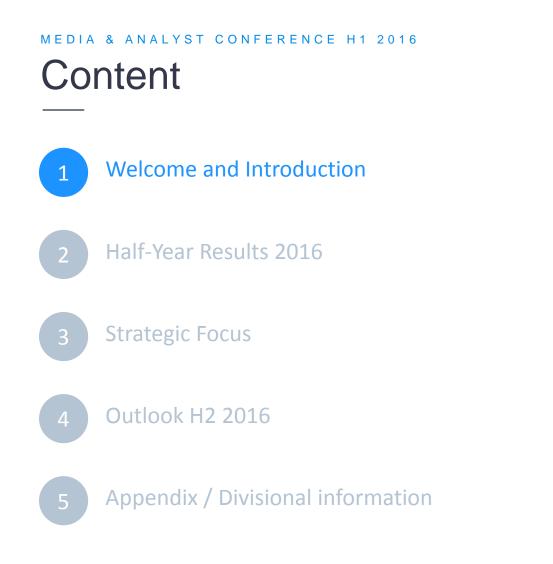
Media & Analyst Conference Half-Year Results 2016



Zurich – August 4, 2016

Media & Analyst Conference Half - Year Results 2016



Schweiter Technologies

•

0 0

Media & Analyst Conference Half – Year Results 2016

Schweiter at a Glance

SCHWEITER TECHNOLOGIES IS A GLOBAL TECHNOLOGY GROUP COMPRISING THE TWO DIVISIONS **3A COMPOSITES** AND **SSM TEXTILE MACHINERY**

Strategy & Goals

Portfolio



Development & manufacturing of

- composite panels,
- materials for sandwich solutions,
- integrated sandwich components

concentrating on the segments

- Core Materials
- Architecture
- Display
- Transport & Industry



Traditional machinery making

Textile machinery

Media & Analyst Conference Half – Year Results 2016



Focus on innovation, customer centricity and value creation as key success factor



Strengthen the current positions through organic growth and strategic acquisitions



Promote lean structures and direct lines of communication

Key Figures 2015



~915m CHF sales



•



>90m CHF EBITDA



Global presence in more than 50 countries



Equity ratio ~68%



Dividend payment: 40 CHF per share

1 WELCOME & INTRODUCTION

One Group – two leading Divisions



COMPOSITES

3A Composites

Global market leader in composite panels and core materials for sandwich solutions

<u>Revenues:</u> 800 – 1'000 MCHF

<u>Employees:</u> ~4′200 (of which ~1′800 in Ecuador and Papua New Guinea)





SSM Textile Machinery

Leading manufacturer of machines for yarn processing and precision winding

Revenues: 70 - 100 MCHF

Employees: ~250



Schweiter Technologies

•

0 0

Media & Analyst Conference Half – Year Results 2016

Highlights H1 2016

16% Increase in Sales

Successful integration of acquisitions made in 2015

Double digit growth of top & bottom line in Core Materials

Strong performance of Display in Europe due to combined market offering with Polycasa

Sound top and bottom line of Architecture business as well as in Textile Machinery >12%
EBITDA margin

Significant EBITDA improvement of 40% (organic: 22%)

Focus on earnings quality & savings in costs resulting in improved EBITDA margin

Accelerated profitability improvement at Polycasa, supported by favorable raw material prices

Textile Machinery with an increased EBITDA margin >13% 32m Operating Cash Flow

> Tight working capital management

High cash balance of CHF 126m (after CHF 57m dividend distribution)

Strong equity ratio of 64%

0

Group Results

in CHF Mio.	H1 2016	H1 2015	Total 2015	H1/H1 %
Orders received	548.0	463.7	955.2	18%
Net sales	501.3	431.0	915.4	16%
EBITDA	61.5	43.8	92.1	40%
in % of net sales	12.3%	10.2%	10.1%	
EBIT	48.2	31.5	65.9	53%
Net income	34.5	18.7	50.1	85%
Employees (end of period) ¹⁾	4475	4810	4689	-7%

¹⁾ of which 1783 employees (H1 2015: 2120 employees) in balsa wood plantations and sawmills in Ecuador and in Papua New Guinea

• • • •

3A Composites Results

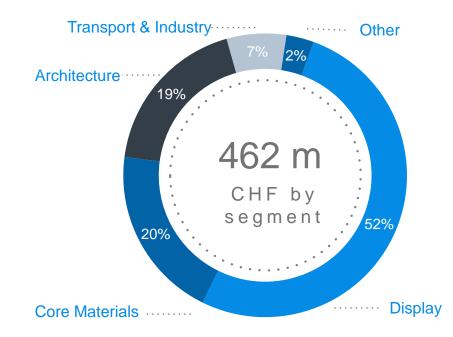
in CHF Mio.	H1 2016	H1 2015	Total 2015	H1/H1 %
Orders received	498.8	427.4	885.5	17%
Net sales	462.3	392.5	840.8	18%
EBITDA	57.9	40.6	85.5	42%
in % of net sales	12.5%	10.3%	10.2%	
EBIT	45.1	28.9	60.5	56%
Employees (end of period) ¹⁾	4218	4552	4432	-7%

¹⁾ of which 1783 employees (H1 2015: 2120 employees) in balsa wood plantations and sawmills in Ecuador and in Papua New Guinea

• • • •

Media & Analyst Conference Half – Year Results 2016

3A Composites Revenues H1 2016





Media & Analyst Conference Half – Year Results 2016

3A Composites Results

- Double-digit growth of top-line in Core Materials supported by strong wind market in EU & US and solid marine business in the US.
- Display business in Europe benefited from joint market presence with Polycasa Group. Improvement of Polycasa's profitability faster than originally anticipated, supported by positive raw material price development.
- European Architecture business with slightly declining sales vs. H1/2015 mainly due to capacity constraints (major reconstruction of production line in Germany).
- Gratifying growth of Architecture business in Asia Pacific, driven by India and South East Asia.
- Display business in the US with strengthened profitability despite lower volumes (weak Display sales in the beginning of the year).
- Mass Transportation: continued positive development of bus business. Transfer of part of production from Switzerland to Poland negatively impacting profitability.
- Ongoing initiatives at all sites to further increase efficiencies and profitability growth.

10

0

Media & Analyst Conference Half – Year Results 2016

SSM Results

in CHF Mio.	H1 2016	H1 2015	Total 2015	H1/H1 %
Orders received	49.2	36.3	69.7	36%
Net sales	38.8	38.3	74.3	1%
EBITDA	5.3	4.5	9.1	17%
in % of net sales	13.6%	11.7%	12.3%	
EBIT	4.8	3.9	8.0	21%
Employees (end of period)	251	252	251	0%

SSM Results

- High level of orders received with a growth of 36%, driven by continued good performance in Bangladesh and Taiwan and recovered market in Turkey.
- Slight increase in sales (+1%) despite difficult market conditions in some key markets (China, India, Brazil).
- Innovations presented at the International Textile Machinery Exhibition in Milan (ITMA) turned into major orders.
- Realignment of production and transfer of texturing machines business to SSM site in Galbiate (Italy) on track.
- Continued R&D expenditures to secure market leadership.

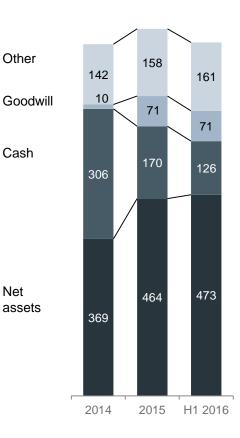
0

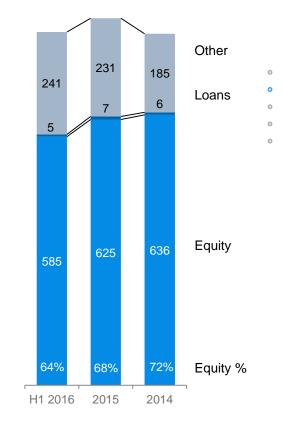
Strong Balance Sheet

Cash position CHF 126 Mio.

Practically no short & long term bank liabilities Shareholders' Equity CHF 585 Mio. = CHF 408 per share

Equity ratio 64%





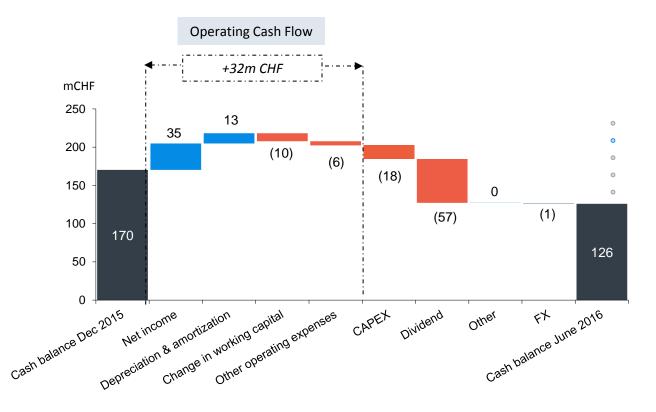
Schweiter Technologies

Media & Analyst Conference Half – Year Results 2016

Cash Development

Cash position CHF 126 Mio. Significant increase in net income to CHF 35 Mio. Tight working capital management Dividend payment of CHF 57 Mio. CAPEX expanding market

reach of product offerings and enhancing production efficiency



Schweiter Technologies

SULTS 2016

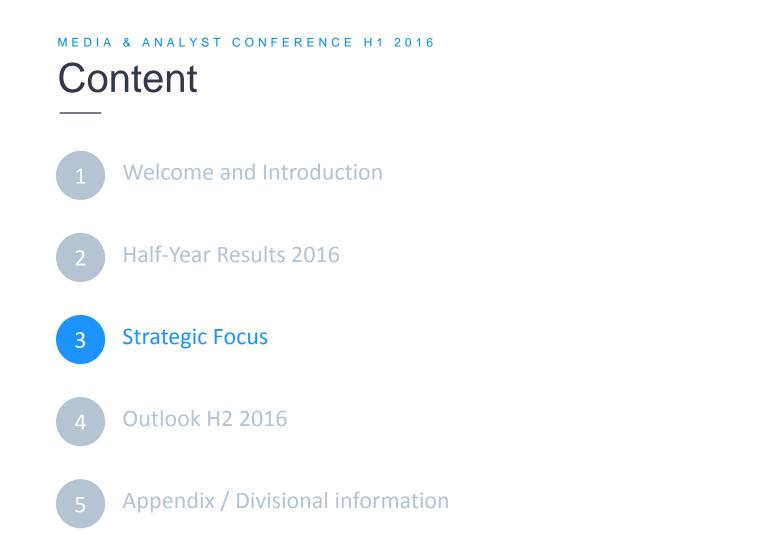
Cash Flow Statement

in CHF Mio.	H1 2016	H1 2015	%
Net income	34.5	18.7	84%
Depreciation & amortization	13.3	12.3	8%
Change in working capital	-10.4	-26.2	60%
Other operating income/expense	-5.5	4.0	-238%
Operating Cash Flow	31.9	8.8	263%
Cash Flow from investing activities	-16.4	-126.4	87%
Cash Flow before financing activities	15.5	-117.6	113%
Dividend	-57.3	-57.2	0%
Repayment of financial liabilities & Other	-1.4	-1.5	7%
FX	-1.3	-9.3	86%
Cash Flow of H1	-44.5	-185.6	76%

0 0 0

0

Media & Analyst Conference Half – Year Results 2016



Schweiter Technologies

0

•

Media & Analyst Conference Half – Year Results 2016

3 STRATEGIC FOCUS

Strategic Focus

- General strategy considerations:
 - Invest into attractive industrial activities with growth potential
 - Apply proven concepts of innovation management, supply chain management, direct marketing/sales organization and lean structures
- Focus on Composite business as dominant business field
- Empower acquired companies to support the Composite business model
- High cash balance allow further acquisitions in current and new business fields
- Attractive dividend / payback of free cash to shareholders

Schweiter Technologies



Schweiter Technologies

0

•

Media & Analyst Conference Half – Year Results 2016

4 OUTLOOK H2 2016

Outlook H2 2016

General

- Sound performance for H2 2016 expected, at a similar level than H1.
- Full effect of synergy potentials within 3AC.
- Profitability of 3AC impacted by further raw material price developments.

3A Composites

- Global wind business expected to flatten slightly.
- Further expansion of non-wind business (marine and industrial applications in Core Materials).
- Positive outlook for Architecture and Display business in the main markets; increased demand for high-quality, fire retardant Architecture products in Middle East & Asia. Production limitation in Europe due to reconstruction of production line in Germany solved.
- Strong demand for light weight solutions in mass transportation.

19

0

⁴ OUTLOOK H2 2016 Outlook H2 2016

SSM Textile Machinery

- Based on high levels of order book as of June 30, 2016 higher performance for H2 expected.
- Innovations presented at ITMA 2015 and hand-shake orders translated into major projects.
- Full effect from realignment of production / transfer of texturing machines business to Galbiate (Italy) will materialize in late 2016 / early 2017.
- Ongoing focus on innovations, costs and efficiencies.

0

0

0 0

APPENDIX

DIVISIONAL INFORMATION

3A Composites






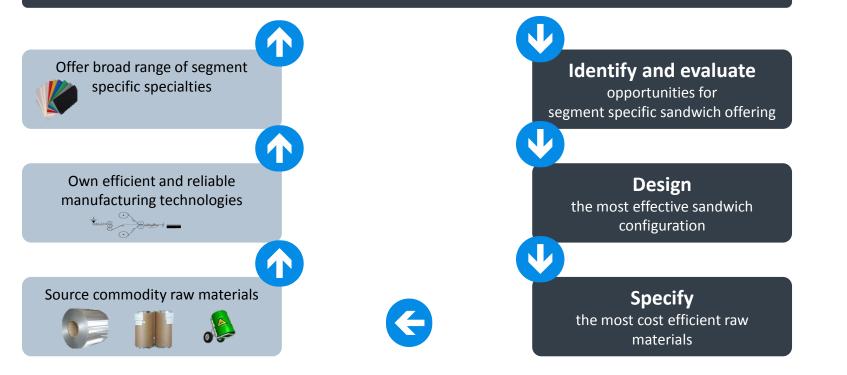
Media & Analyst Conference Half – Year Results 2016

Schweiter Technologies

3A Composites - Business Idea




with unmet or latent need for raw material; efficient, low weight, high performance multi-material solutions area

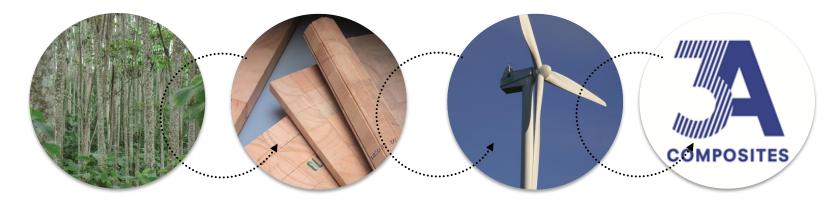


0

3A Composites – Market Segments



Core Materials



Materials

Engineering Plastics

- Polyester (PET)
- Polyetherimide (PEI)
- Polyvinylchloride (PVC)
- Polystyrene (PS)
- Polyurethane (PUR)

Balsa

- Standard Balsa (Baltek SB)
- Premium Balsa (Baltek SBC)
- Veneer based Balsa (Banova & Baltek VBC)

Products

Structural Airex and Baltek Core Materials

- Plain Sheets
- Contour Core
- Kit

Banova FLEX Bending Plywood

Balsa PLY Panels

Applications

Structural and semi-structural sandwich applications

Wind Energy: Blades and Nacelles Marine: Motoryachts, Sailing Yachts, Multihull Road: Bus & Coach, Trucks, Vans & Recreational Vehicles Rail: Highspeed, Intercity, People Mover Aerospace: Radome, Interior parts Infrastructure: Road & Pedestrian Bridges

Brands

AIREX BALTEK[®] BANOVA

Schweiter Technologies

0

0

Media & Analyst Conference Half – Year Results 2016

Core Materials








References

- 1 SSP Technology A/S | Denmark Root joints of rotor blades with AIREX[®] T90.150
- 2 Sailing yachts and motorboats, Bavaria | Germany AIREX[®] C70
- 3 Interior & Furniture for Super yacht BANOVA®
- 4 Kon-Tiki2 Expedition raft made of **BALSA** logs

Schweiter Technologies

0

Architecture



Materials

Skin Material Aluminum sheets

Core Material

Polyethylene (PE) Fire Rated PE (Plus) Non Combustible PE (A2) Aluminum-Honeycomb

Products

Aluminium Composite Materials (ACM)

- Alucobond Standard Panels
- Alucobond Fire Rated Panels
- Alucore Honeycomb Panels

with a wide range of different surface design:

- Mill Finish
- Clear Coat
- Butler Finish
- Spectra Colours

Applications

Market Segments

 Sport, Airport, Public Space, Retail, Hotel, Hospital, Corporate, Residential

Applications

- Facades / Flying Roofs
- Exterior/ Interior Cladding
- Corporate Identity Signage

Brands

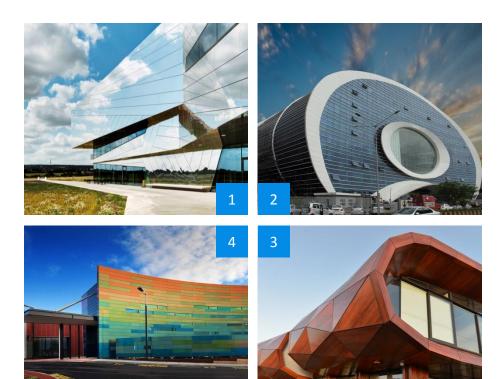
ALUCOBOND[®] ALUCOBOND[®] 2 ALUCOBOND[®] plus ALUCORE[®]

Schweiter Technologies

27

0

Architecture



References


1 Paläon, Schöninger Speere Schöningen | Germany ALUCOBOND[®] mirror

ALUCOBOND [®] Plus	•
•	0
Mumbai India	0
2 ONGC Office	0

- 3 Sunshine Radiotherapy Services Building St. Albans | Australia ALUCOBOND[®] Plus spectra
- 4 Glen Innes Music and Art Centre Auckland | New Zealand ALUCOBOND[®] design

0

Display



Materials

Skin Material

Coated Aluminum, Paper, Polystyrene, Coated Paper, PVC, Self adhesive Films

Core Material

Polystyrene (PS) Polyurethane (PUR) Polyethylene (PE) Polypropylene (PP) Aluminum-Honeycomb

Products

Aluminum Composite Materials (ACM)

Foamed Sheets

Foam Boards

Clear Sheets

Applications

- Fotomounting
- Interior / Exterior Signs
- Routed Sign Faces
- POP Displays
- Exhibit Constructions
- Screen Printing
- Kiosks / Carts
- Dimensional Letters
- Digital Printing
- Shop Fitting


Brands

DIBOND	HYLITE
Forex®	SMART-X
KAPA	SINTRA®
Гоам-Х °	FOME-COR
GATORFO	DAM
FoamaLite	
	معم

0

Media & Analyst Conference Half – Year Results 2016

Display



References

- 1 Ski tunnel Kopaonik | Serbia **Polycasa® PC**
- 2 Shop window, Mode Zinser Singen | Germany GATORFOAM[®]
- 3 C&A Signage Düsseldorf | Germany KAPA®
- 4 Pop Up Retail Shopping Bags London | UK **DIBOND**®


30

0

0

0

Transport & Industry



Materials

- Engineering Foams PET, PVC, PUR, PEI
- Balsa based Core Materials
- Balsa Plywood Panels & Bending Plywood
- Aluminium Composite Material (ACM)
- GRP Sandwich Material
- Aluminium Honeycomb Panels

Media & Analyst Conference Half – Year Results 2016

Lightweight Foamboards

Products

- 3D Front Cabins for Railway Vehicle
- Structural Aluminium-Foam
 Sandwich Elements
- Sandwich Solutions with integrated Functions (e.g. floor heating)
- Interior Parts
- Headliners and Roof reinforcements for Automotive
- Insulation solutions
- GRP Sandwich Rotorblades

Applications


- Railway Body Shell (Roofs, Floors, Cabins)
- Bus & Coach Roof and Floors
- Automotive Headliner and Interior
- Recreational Vehicle & Marine
 Furniture
- Insulated Truck Walls and Floors
- Air Conditioning Equipment
- Building Interior
- Ski and Snowboards



Comfloor BALTEK INNOCAB BANOVA XBODY ALUCORE AIREX KAPA

0

Transport & Industry



Products

1 COMFLOOR®	
Integrated Floor Heating System	
2 INNOCAB [®] Front Cabin	

- Sandwich-panel structures made of fiber-reinforced plastic
- 3 KAPA® Term automotive DVDs
- 4 XBODY® sandwich parts

32

0

0

Strong Global Presence

ASSETS IN NORTH AMERICA

4 production sites (USA)
 ~330 Employees

ASSETS IN EUROPE

11 production sites (CH, DE, IE, PL, ES, CZ, SK)
 Sales / Admin / R&D offices (CH, UK, BE)
 ~1'530 Employees

0 0 0 0

ASSETS IN LATIN AMERICA

 3 production sites (EC)
 Sales office (BR) 106 plantations; 9'298 ha in Ecuador ~770 Employees **ASSETS IN ASIA PACIFIC / CHINA**

6 production sites (CN, IN, PNG)
 Sales office (SGP, UAE)
 ~1'590 Employees

Media & Analyst Conference Half – Year Results 2016

SSM Textile Machinery

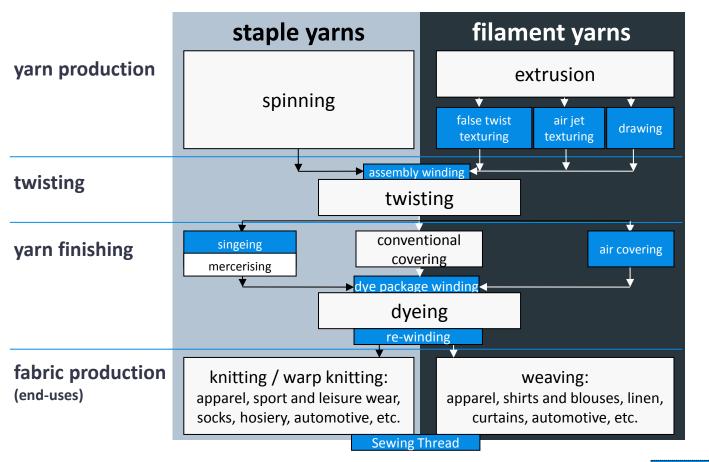


Leading manufacturer of machines for yarn processing and precision winding





SSM - Strong niche positions in the production chain



All blue marked areas are supported by SSM equipment

35


0

0

0

0

SSM Textile Machinery



Products

- 1 Sewing Thread Finish-Winding Kingspool / SSM TK2-20 KT
- 2 Sewing Thread Finish-Winding Kingspool with «Snap» / SSM TK2-20
- 3 Air Texturing Glass fibre / SSM DP5-T
- 4 Italian Factory, SSM GIUDICI TG.30 / False Twist Texturing

0

0

0

Strong Global Presence



Media & Analyst Conference Half – Year Results 2016

Schweiter Technologies

Disclaimer

This document is for presentation purposes only and should not be construed as an offer, invitation or solicitation to subscribe for purchase or sell any investment and neither it nor anything it contains shall form the basis of any contract whatsoever.

Opinions expressed herein reflect the current judgment of the management of Schweiter Technologies. The presentation contains forward-looking statements that involve risks and uncertainties. The actual result of Schweiter Technologies may differ materially from those anticipated in these forward-looking statements and forecasts as a result of a number of factors.

The management of Schweiter Technologies does not accept any liability whatsoever with respect to the use of this presentation.

0