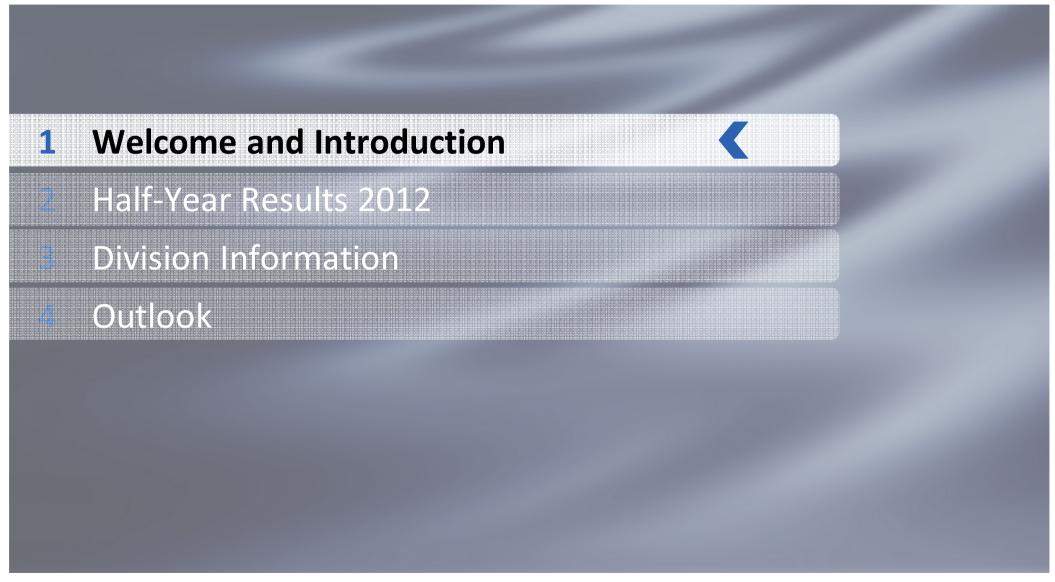


Media & Analyst Conference Half-Year Results 2012

Zurich - August 17, 2012

Content Schweiter Technologies



One Group – Three Leading Divisions

SCHWEITER TECHNOLOGIES

SSM Textile Machinery

Revenues: 100 MCHF Employees: 230



Ismeca Semiconductor

Revenues: 100 MCHF / Employees: 350

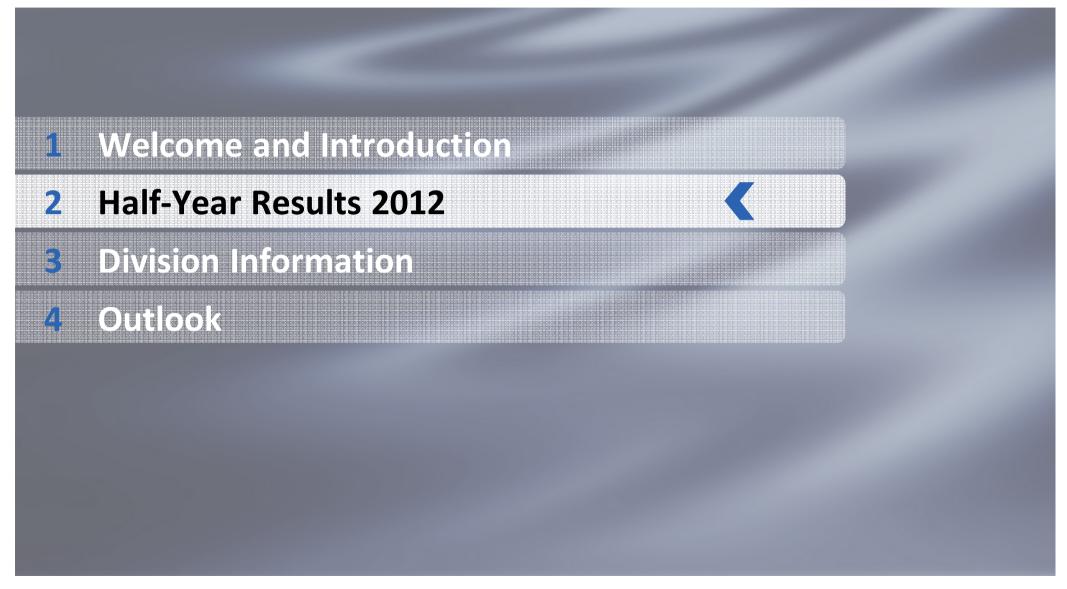


3A Composites

Revenues: 600-800 MCHF / Employees: 2'500 (of which 900 in Ecuador)



ContentSchweiter Technologies



Highlights Half-Year 2012

■ 3A Composites:

- (1) Increased profitability with 13% EBITDA-margin
- (2) Weak wind segment in China negatively affecting Core Materials

 Dominant market position kept
- (3) Continued good performance of Architecture in Europe, US and Asia Also good performance of Display business in Europe/US
- (4) Successful acquisition of PVC foam sheets and PET plastic sheets manufacturer in Ireland
- Solid results in SSM Textile Machinery and Ismeca Semiconductor despite depressed economic cycles
- Very solid balance sheet and cash position of MCHF 286

SSM Textile Machinery

	H1	H1	Total	H1/H1
in CHF Mio.	2012	2011 ¹	2011	in %
Orders received	35.5	40.1	73.5	-11%
Net sales	38.7	39.3	72.9	-2%
EBITDA	3.6	5.2	8.8	-31%
in % of net sales	9.3%	13.2%	12.1%	
Employees (end of period)	262	240	233	9%

¹ Restated due to early adoption of IAS 19 revised

SSM Textile Machinery

- Volume and margins kept
- Asian markets suffering from weaker consumer demand from Europe. Devaluation of Indian ccy negatively affecting foreign investments
- Eastern European markets still growing at a lower pace. South American markets slightly improving
- EBITDA decrease due to lower Operating Income and roll-out and integration cost of around 1 MCHF for Giudici acquisition
- Continued R&D expenditures to extend strategic position
- Acquisition of Giudici. Attractive high-end niche for false-twist-texturizing

Ismeca Semiconductor

in CHF Mio.	H1 2012	H1 2011 ¹	Total 2011	H1/H1 in %
Orders received	AE 1	50.9	76.1	110/
Orders received	45.1	50.9	76.1	-11%
Net sales	38.0	50.8	87.6	-25%
EBITDA	2.1	5.4	6.2	-61%
in % of net sales	5.5%	10.6%	7.1%	
Employees (end of period)	365	386	358	-5%

¹ Restated due to early adoption of IAS 19 revised

- Semicon cycle resulted in lower net sales in H1. However, improved outlook for H2
- Healthy gross margins keep Ismeca well above break-even
- EBITDA of CHF 2.1 Mio. (6% margin)
- Standard equipment manufacturing concentrated in Malaysia with positive impact on cost structure
- R&D expenditures continued to safeguard leading technology position.
 Switzerland focusing on innovation

3A Composites

	H1	H1	Total	H1/H1
in CHF Mio.	2012	2011 ¹	2011	in %
Orders received	309.1	389.3	708.1	-21%
Net sales	301.0	334.7	624.7	-10%
EBITDA	40.1	41.5	75.1 ²	-3%
in % of net sales	13.3%	12.4%	12.0%	
Employees (end of period)	2'513	3'083	2'495	-18%

¹ Restated due to early adoption of IAS 19 revised

² Impact of headcount reduction and change of pension plan with positive impact of MCHF 27 on EBIT & EBITDA and 22 MCHF on Net Income

3A Composites

- Lower order intake mainly due to a multi-year contract of the now divested automotive business received in H1 2011 and lower wind business in China
- Increased profitability with 13% EBITDA-margin
- Cost reductions and raw material price trend contributing to good result
- Weak wind segment in China negatively affecting Core Materials. Dominant market position kept
- Continued good performance of Architecture in Europe, US and Asia
- Good performance of Display business in Europe/US
- Successful acquisition of PVC foam sheets and PET plastic sheets manufacturer in Ireland
- Innovations successfully introduced into market

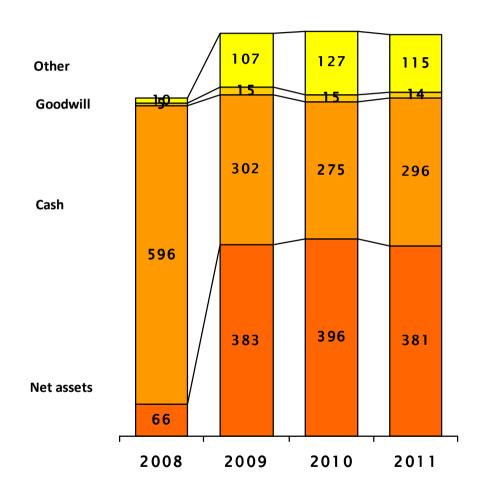
Group

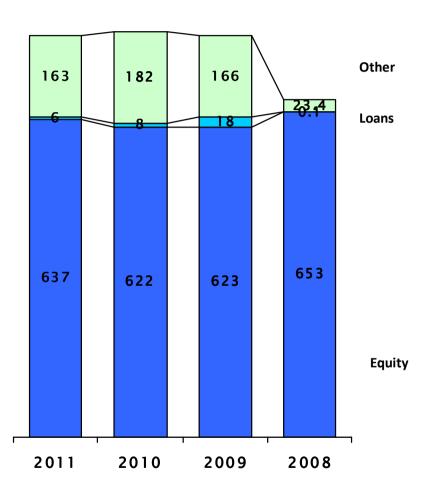
	H1	Н1	Total	H1/H1
in CHF Mio.	2012	2011 ¹	2011	in %
Orders received	389.7	480.3	857.7	-19%
Net sales	378.0	425.0	785.6	-11%
EBITDA	45.0	50.9	88.4 ²	-12%
in % of net sales	11.9%	12.0%	11.3%	
EBIT	30.5	36.1	59.7 ²	-16%
in % of net sales	8.1%	<i>8.</i> 5%	7.6%	
Net income	24.6	23.1	47.5 ²	6%
Employees (end of period)	3'146	3'715	3'092	-15%

¹ Restated due to early adoption of IAS 19 revised

² Impact of headcount reduction and change of pension plan with positive impact of MCHF 27 on EBIT & EBITDA and 22 MCHF on Net Income

Strong Balance Sheet

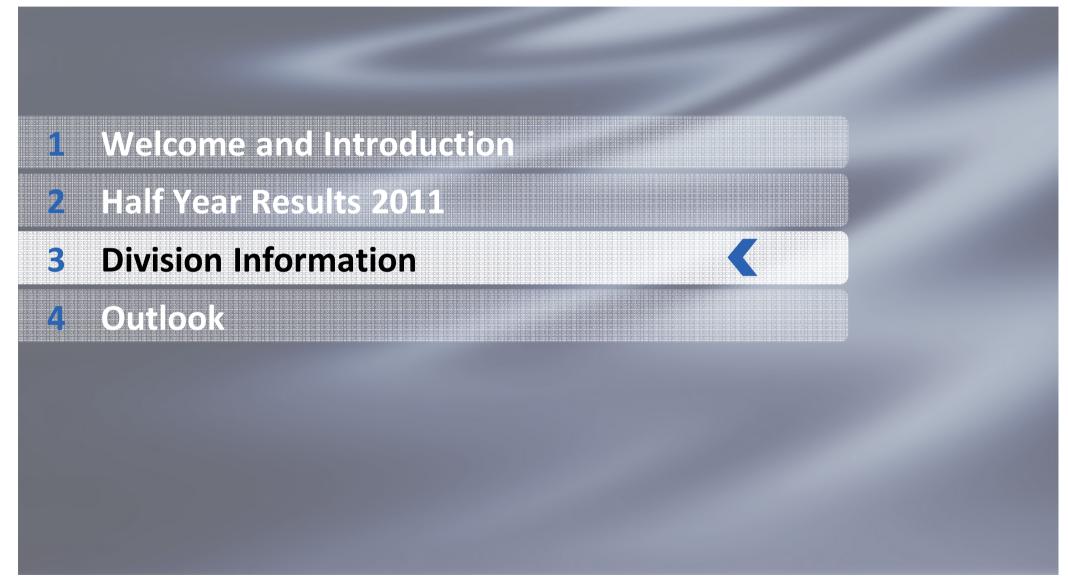




Balance Sheet Highlights June 30, 2012

- Cash position CHF 286 Mio.
- Practically no short/long term bank liabilities
- Goodwill CHF 16 Mio.
- Shareholders' Equity CHF 636 Mio. = CHF 440 per share
- Equity ratio 73%

ContentSchweiter Technologies



SSM Textile Machinery SSM

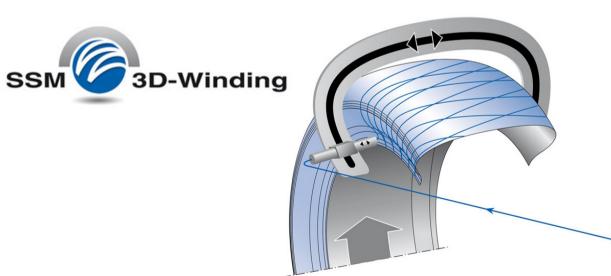


SSM Textile Machinery

SCHWEITER TECHNOLOGIES

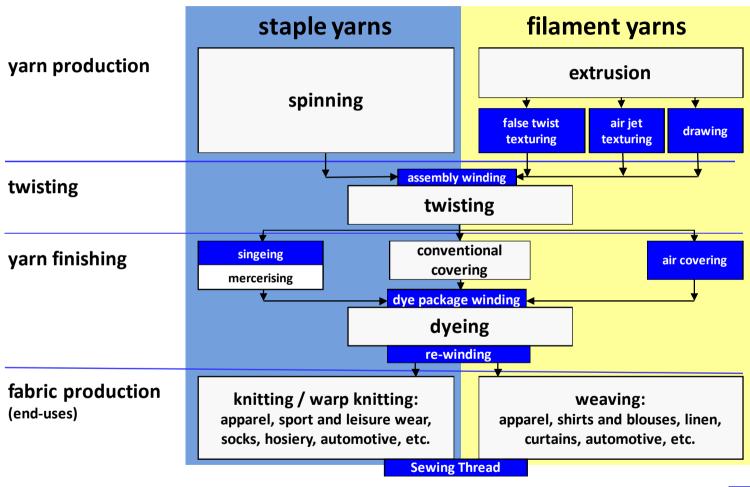








Strong niche positions in the production chain



All blue marked areas are supported by SSM equipment

Own manufacturing base in Asia

- Fully owned subsidiary under Swiss management serves as local manufacturing centre for the Asian market
- All know-how sensitive key components provided from Switzerland
- Facility also used for marketing & training purposes
- 1/3rd of sales generated ex China factory





Acquisition of Giudici


- Acquisition announced on Dec. 23, 2011 and closed as of Jan. 31, 2012
- Attractive high-end niche in texturizing
- Giudici as a leader in false-twist texturizing with more than 50 years of experience in yarn texturizing
- Located in Sala al Barro, Galbiato (LC), Italy
- Turnover approx. MCHF 10 with 40 employees
- Product range complementary to SSM's product range
- Giudici will benefit from global SSM sales and service network and international sourcing capabilities

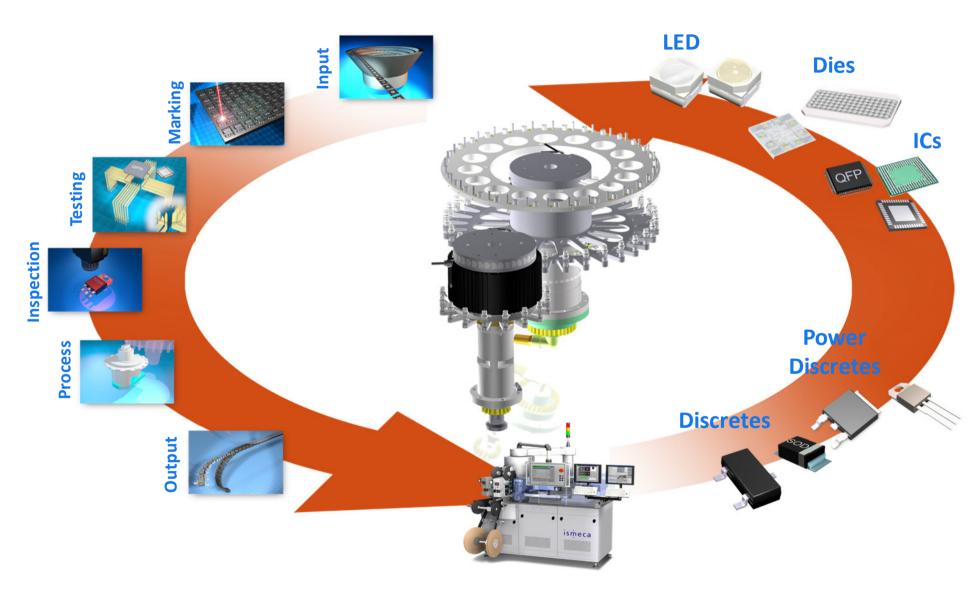
Strong Global Presence




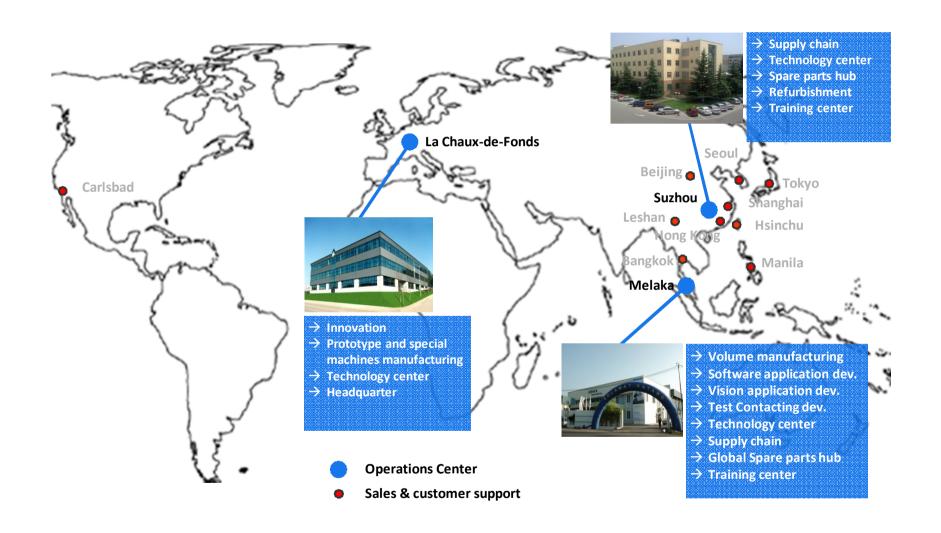


Global Leader in Back-End Finishing Processes









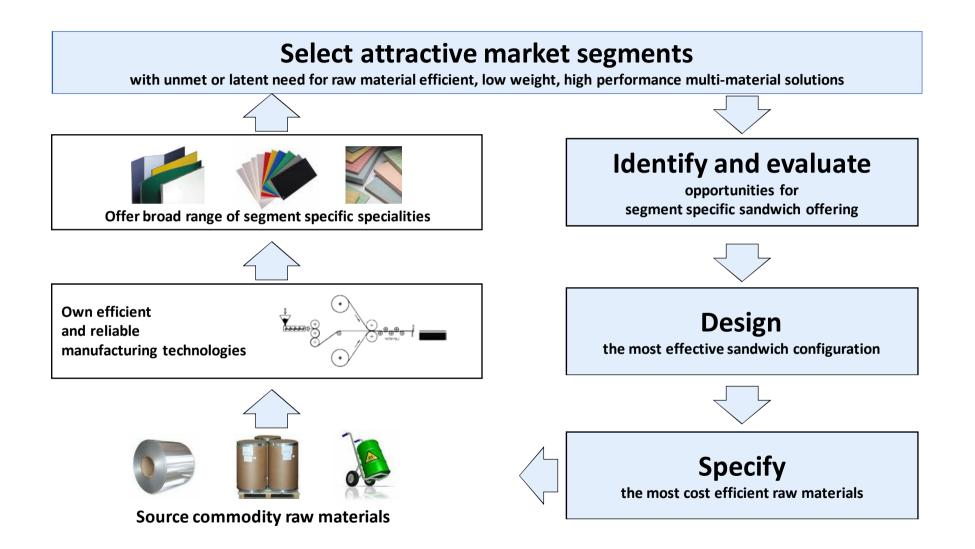








3A Composites – The Business Idea

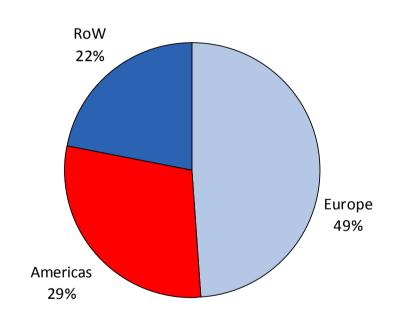


Applications

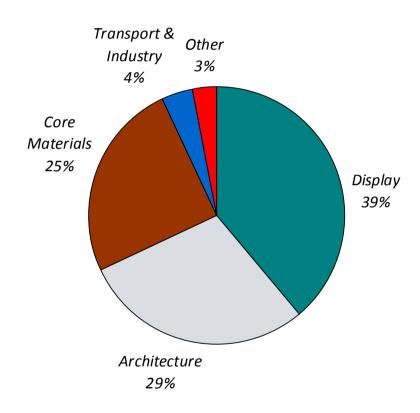
Core Materials Architecture Display FOREX DIBOND® **AIREX**® GATOR" **ALUCOBOND® FOAM-X**_{NEW} KAPA **KITKORE ALUCORE** FOME-COR® **BALTEK**® SINTRA HYLITE® **Structural Core Materials Sandwich Panels Sandwich Panels Engineering Foams and Balsa Aluminum skins and various** Metal, paper and plastic skins and foamed core materials core materials

Revenue Breakdown 2011

by Geography



by Market Segment





Solutions for Mass Transportation




Integrated Sandwich Solutions

- Aluminium Skins, Multifunctional Alu Profiles
- Engineering Foam Core
- Integrated Floor Heating System



Solutions for Mass Transportation and Marine




Solutions for Architecture and Visual Communication

SCHWEITER TECHNOLOGIES










Successful Projects using Alucobond (1)


SCHWEITER TECHNOLOGIES








Successful Projects using Alucobond (2)







Successful Projects using Alucobond (3)



Successful Projects using Alucobond (4)

SCHWEITER TECHNOLOGIES



Key Strategy Changes in Progress

Core Materials / Wind

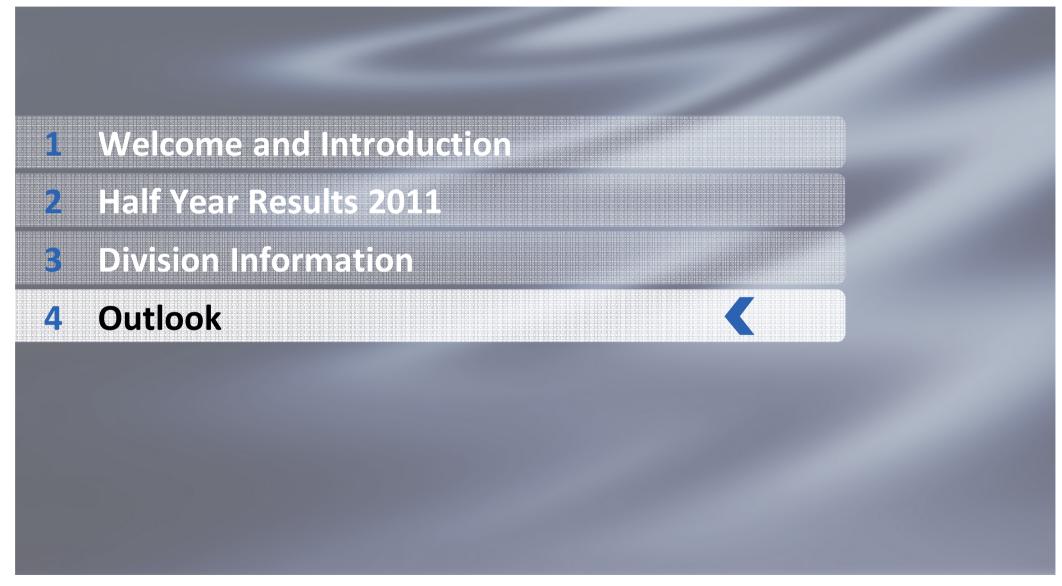
- Secure leading positions in Balsa (ECU/PNG)
- Strengthen market pos. in China (local "JV")
- Expand presence in US (new site in "wind belt")
- Invest in future markets (Brazil, India)
- Push innovations (low resin absorption, new structural foams)
- Reduce dependency on Wind

Architecture / Display

- Change from production to radical marketing/ sales orient. (e.g. Architecture centric approach)
- Invest in growth markets in Asia
- Focus on innovation and total solutions (e.g. FR products, decorative fassades)
- Dual branding (high end vs. standard prod.)

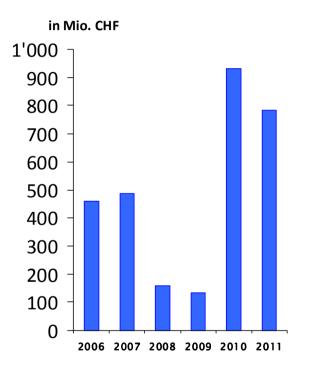
Assets in North America Assets In Europe ♦ 4 sites ♦ Headquarters in Sins and Singen • 450 Employees 5 Sites 650 Employees Osnabrück, GER Singen Sins, Altenrhein, Neuhausen, CH High Point, NC Glasgow & Benton, KY Statesville, NC Changzhou Mumbai ... Shanghai Khopoli Xiamen Manta \ Quevedo Singapore Guayaquil Sao Paulo 🔷 **Assets in South America Assets in China and India** ♦ 3 sites ♦ 5 Sites **♦** Headquarters in Singapore **♦** Sales office • 8'500 ha plantations in Ecuador • 400 Employees • 1'000 Employees

Content Schweiter Technologies

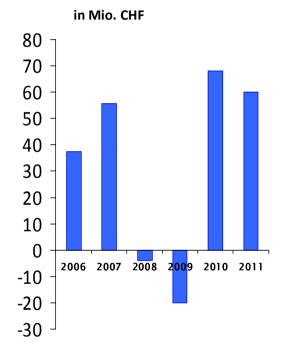


Group Perfomance

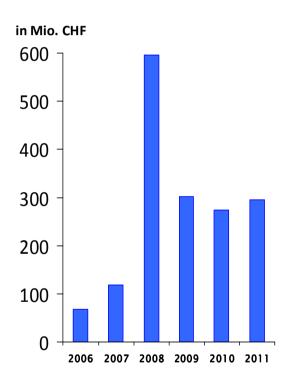




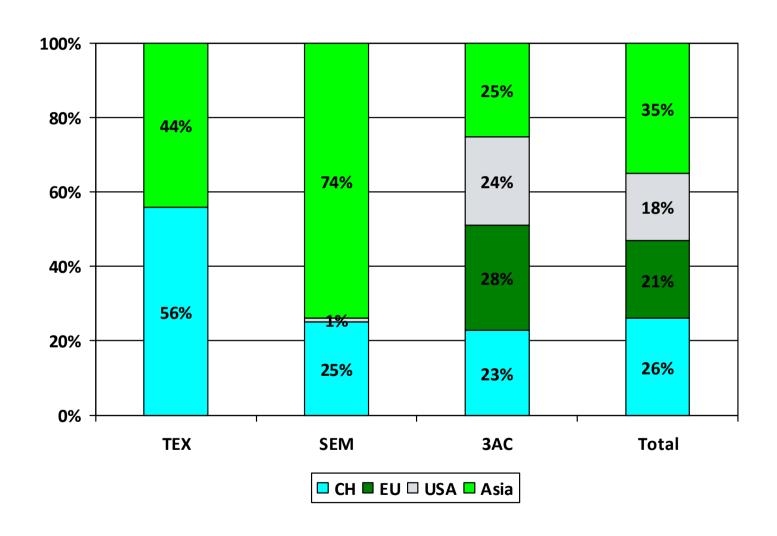
Operating Earnings



Cash



Employees per Region YE 2011 (excl. Ecuador)



SSM Textile Machinery

- H2 probably lower than H1
- Asia remains dominant. However, some volume orders missing from CN and IN

Ismeca Semiconductor

- Better H2 expected
- Healthy gross margins sustainable. LED continue to grow

3A Composites

- Wind business in China remains weak in H2. Pressure on margins continues
- Raw material price trend still favorable
- Solid outlook for global Architecture and Display business activities
- Overall result expected to be lower in H2

Disclaimer

This document is for presentation purposes only and should not be construed as an offer, invitation or solicitation to subscribe for purchase or sell any investment and neither it nor anything it contains shall form the basis of any contact whatsoever.

Opinions expressed herein reflect the current judgment of the management of Schweiter Technologies. The presentation contains forward-looking statements that involve risks and uncertainties. The actual result of Schweiter Technologies may differ materially from those anticipated in these forward-looking statements and forecasts as a result of a number of factors.

The management of Schweiter Technologies does not accept any liability whatsoever with respect to the use of this presentation.