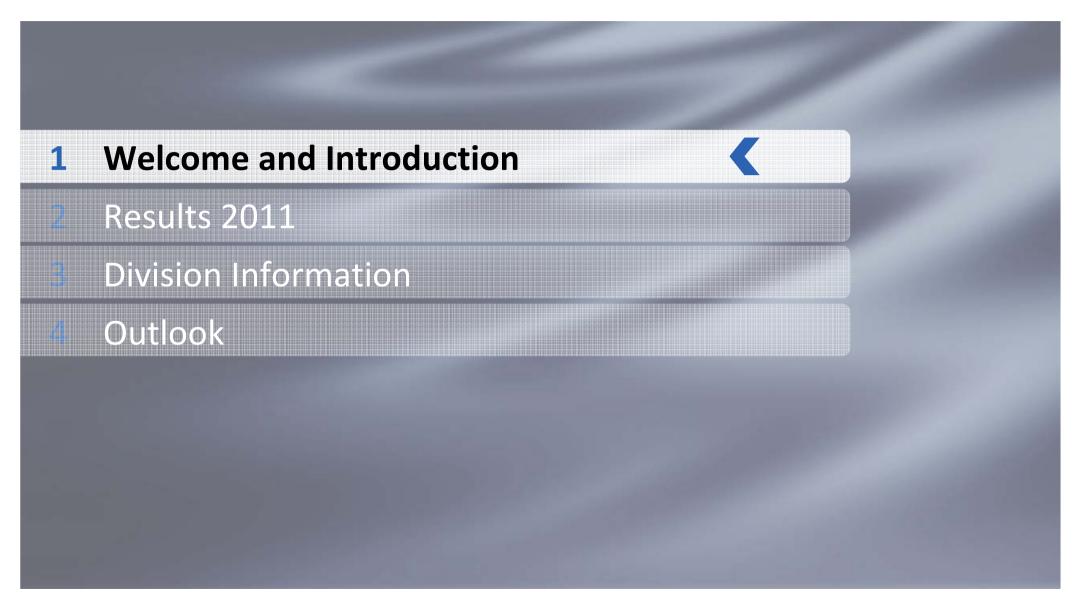
SCHWEITER TECHNOLOGIES



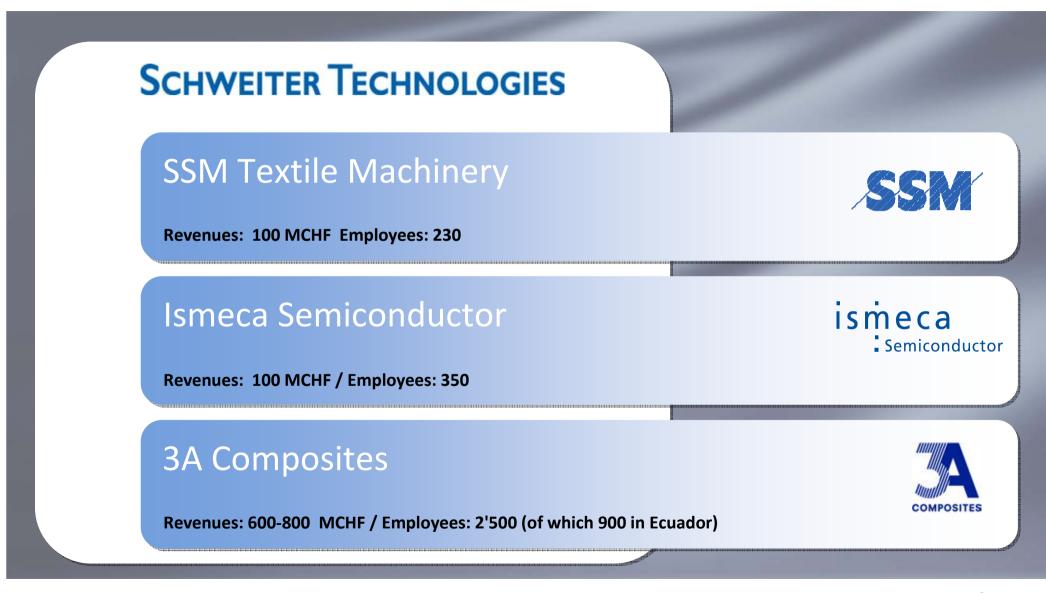
Media & Analyst Conference 2012

Zurich - March 8, 2012

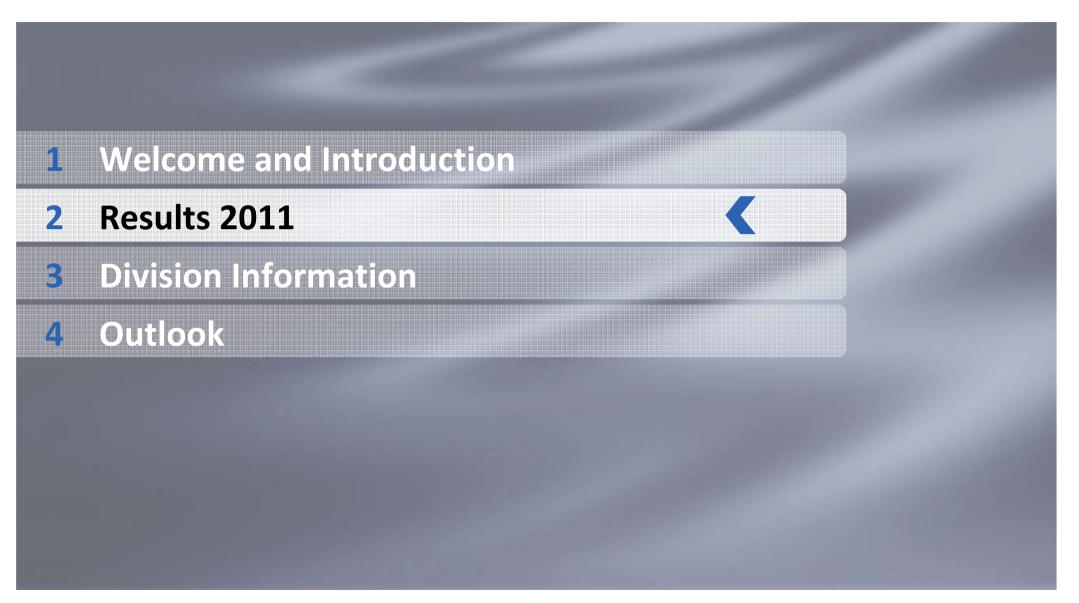
Content



One Group – Three Leading Divisions



Content



Highlights 2011

3A Composites:

(1) Decrease in net sales vs. 2010 by 13% (-3% in local currency)

(2) Weak wind segment in China in H2 negatively affecting core material

(3) Good performance of Architecture in Europe and Asia. Also good performance of Display in Europe, solid business performance in US. Negative impact of raw material price increases absorbed by YE

- Solid results in SSM Textile Machinery and Ismeca Semiconductor. Weaker performance in H2 as anticipated due to business cycle
- Total restructuring expenses of about 6 MCHF. Weak USD/EUR affecting financial result by 3 MCHF
- HC reduction and other operating improvements, early adoption of IAS 19revised and change of pension system scheme for 3A Composites staff with positive impact of 27 MCHF at EBITDA level
- Very solid balance sheet and cash position of MCHF 296

SSM Textile Machinery

SCHWEITER TECHNOLOGIES

	H1	H2	Total	Total	
in CHF Mio.	2011	2011	2011	2010 ¹	%
Orders received	40.1	33.4	73.5	90.4	-19%
Net sales	39.3	33.6	72.9	85.9	-15%
EBITDA in % of net sales	5.4 <i>13.7%</i>	3.4 10.1%	8.8 12.1%	13.0 <i>15.1%</i>	-32%
Employees (end of period)			233	235	-1%

¹ Restated

SSM Textile Machinery

- 15% decrease in net sales (-12% in local currency). Weaker H2 however, good margins kept
- Solid performance in Asian markets. India outperforming China
- 50% of sales in China, India and Bangladesh. Eastern European markets growing
- 50% of all machines assembled in own factory in China
- **Strong EBITDA-margin > 12%**
- Continued R&D expenditures to extend strategic position
- Latest innovation presented at ITMA Barcelona 2011
- Acquisition of Giudici. Attractive high-end niche for false-twist-texturizing

Ismeca Semiconductor

SCHWEITER TECHNOLOGIES

	H1	H2	Total	Total	
in CHF Mio.	2011	2011	2011	2010 ¹	%
Orders received	50.9	25.2	76.1	136.4	-44%
Net sales	50.8	36.8	87.6	126.3	-31%
EBITDA in % of net sales	5.3 10.4%	0.9 2.4%	6.2 7.1%	20.8 16.5%	-70%
Employees (end of period)			358	365	-2%

¹ Restated

Ismeca Semiconductor

- Semicon cycle resulted in lower net sales in H2 however, above break-even
- Leading position in Taiwan and Philippines confirmed, Korea further increased
- Growth in LED and recurring businesses (spare parts, consumables, retro fit)
- Good margins and lower fix cost structure
- EBITDA of CHF 6.2 Mio. (7% margin)
- Good operating performance significantly affected by weak USD
- Standard equipment manufacturing concentrated in Malaysia, Switzerland focused on innovation

3A Composites

SCHWEITER TECHNOLOGIES

	H1	H2	Total	Total	
in CHF Mio.	2011	2011	2011	2010 ¹	%
Orders received	389.3	318.8	708.1	734.1	-4%
Net sales	334.7	290.0	624.7	719.5	-13%
EBITDA ²	36.7	38.4	75.1	66.9	12%
in % of net sales	11.0%	13.2%	12.0%	9.3%	
Employees (end of period)			2'495	3'142	-21%

¹ Restated

² Impact of headcount reduction and change of pension plan with positive impact of MCHF 27 on EBIT & EBITDA and MCHF 22 on net income

3A Composites

- Decrease in net sales vs. 2010 by 13% (-3% in local currency)
- Weak performance of wind segment in China in H2
- Good performance of Architecture in Europe and Asia. Also good performance of Display in Europe, solid business performance in US.
 Negative impact of raw material price increases mainly absorbed by YE
- Innovations successfully introduced in market
- Reorganization and major restructuring projects successfully executed. CHF 5m restructuring expenses. Full benefits visible from 2012 onwards.
- HC reduction and other operating improvements, early adoption of IAS 19revised and change of pension system scheme for 3A Composites staff with positive impact of 27 MCHF at EBITDA level

Group

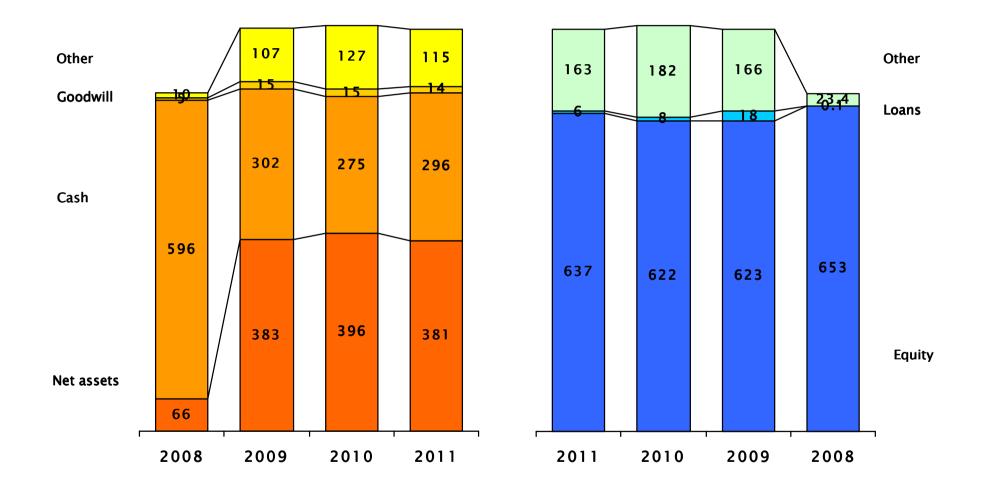
SCHWEITER TECHNOLOGIES

	H1	H2	Total	Total	
in CHF Mio.	2011	2011	2011	2010 ¹	%
Orders received	480.3	377.4	857.7	960.9	-11%
Net sales	425.0	360.6	785.6	932.1	-16%
EBITDA ²	46.3	42.1	88.4	100.3	-12%
in % of net sales	10.9%	11.7%	11.3%	10.8%	
EBIT ²	31.5	28.2	59.7	67.8	-12%
in % of net sales	7.4%	7.8%	7.6%	7.3%	
Net income ²	20.3	27.2	47.5	49.6	-4%
Employees (end of period)			3'092	3'745	-17%

¹ Restated

2 Impact of headcount reduction and change of pension plan with positive impact of MCHF 27 on EBIT & EBITDA and MCHF 22 on net income

Strong Balance Sheet



Balance Sheet Highlights

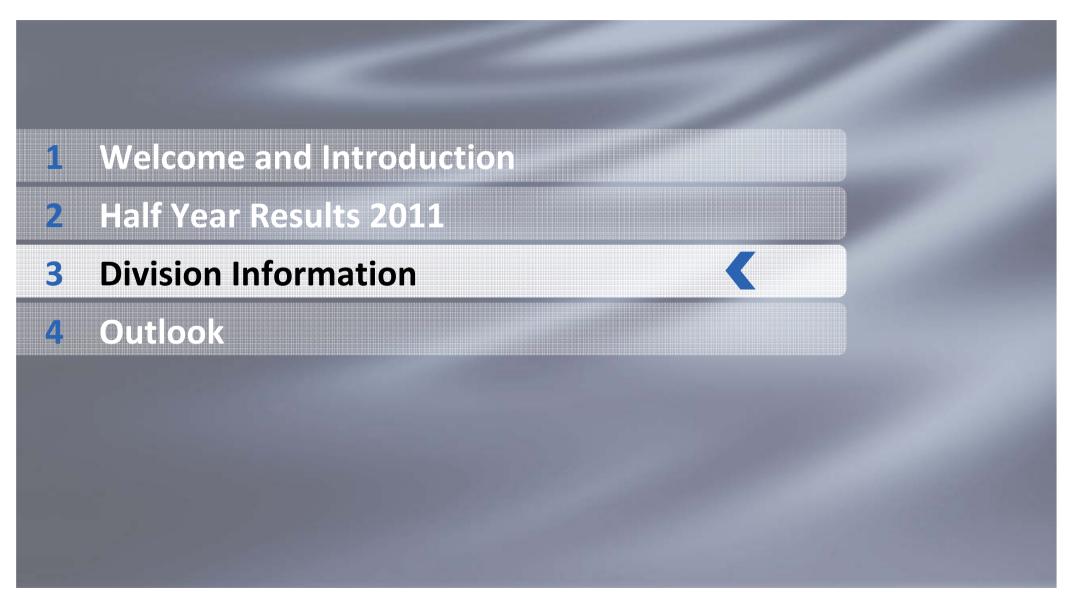
- Cash position CHF 296 Mio.
- Treasury shares 5.4% of share capital
- Practically no short/long term bank liabilities
- Goodwill CHF 14 Mio.
- Shareholders' Equity CHF 637 Mio. = CHF 441 per share
- **Equity ratio 74%**

Dividend 2011

Proposal to the AGM, May 9, 2012

- 1. Regular cash payment of CHF 12 per bearer share
 - -> repayment of reserves from capital contribution, tax exempted
- 2. Stock dividend 18:1 ratio (treasury shares)
 - -> repayment of reserves from capital contribution, tax exempted

Content





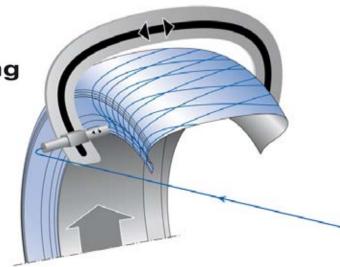


SSM Textile Machinery



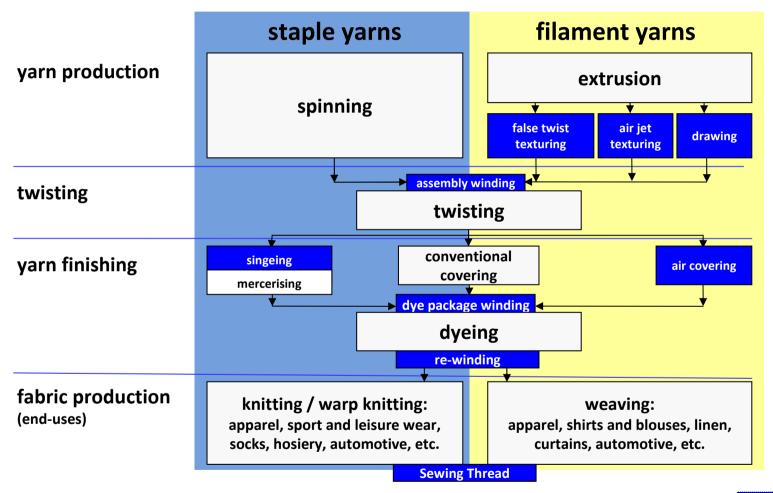








Strong niche positions in the production chain



All blue marked areas are supported by SSM equipment

Own manufacturing base in Asia

- Fully owned subsidiary under Swiss management serves as local manufacturing centre for the Asian market
- All know-how sensitive key components provided from Switzerland
- Facility also used for marketing & training purposes
- 1/3rd of sales generated ex China factory



Acquisition of Giudici


- Acquisition announced on Dec. 23, 2011 and closed as of Jan. 31, 2012
- Attractive high-end niche in texturizing
- Giudici as a leader in false-twist texturizing with more than 50 years of experience in yarn texturizing
- Located in Sala al Barro, Galbiato (LC), Italy
- Turnover approx. MCHF 10 with 40 employees
- Product range complementary to SSM's product range
- Giudici will benefit from global SSM sales and service network and international sourcing capabilities

Strong Global Presence

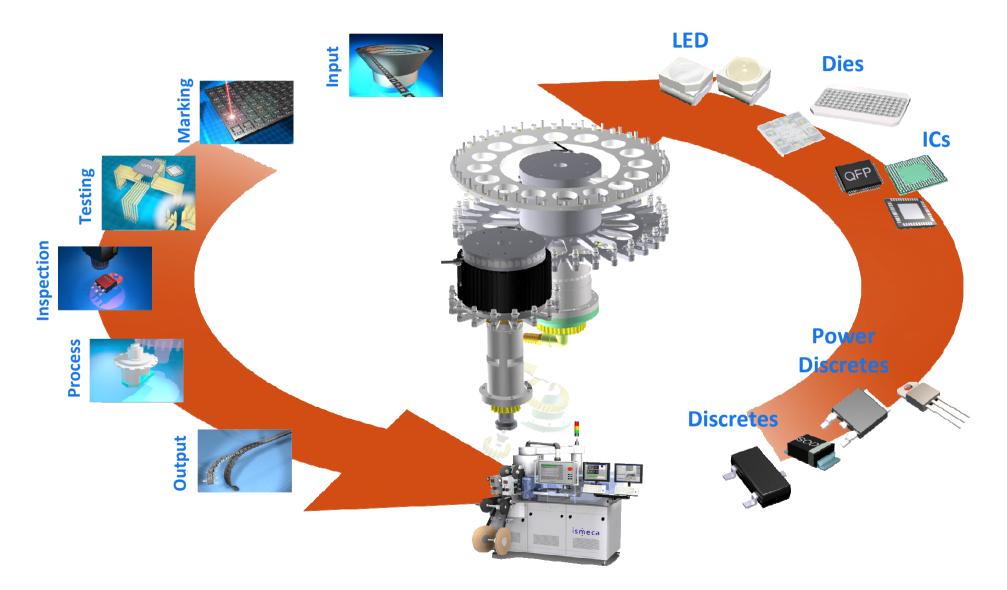





Global Leader in Back-End Finishing Processes



Modular Solutions for Backend Finishing Processes



Integrated Solutions for HB LED Manufacturing



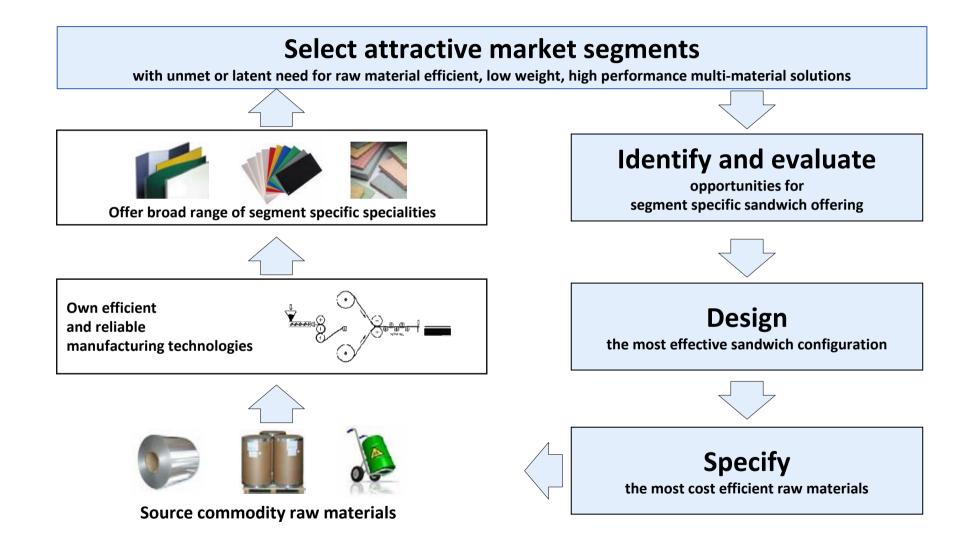
Global Presence – Local Support in all Markets



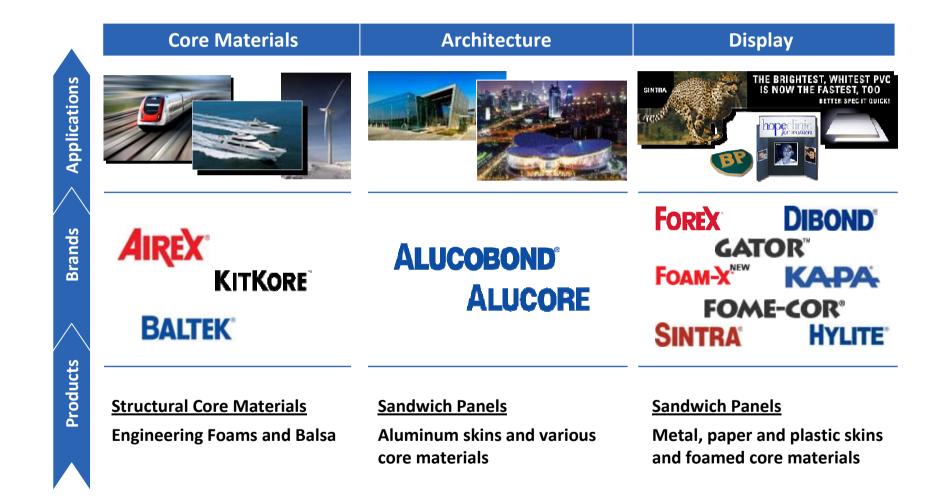




3A Composites – The Business Idea

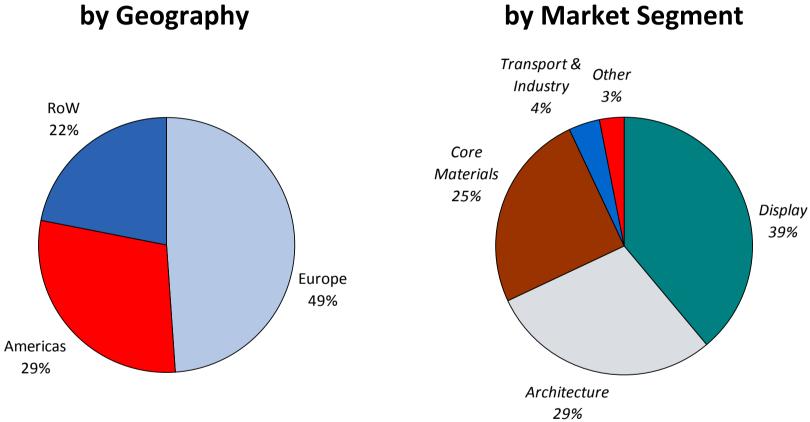


Broad Product Range and Market-leading Brands



Revenue Breakdown 2011

SCHWEITER TECHNOLOGIES



by Market Segment

Solutions for Wind Energy



Solutions for Mass Transportation

SCHWEITER TECHNOLOGIES




Integrated Sandwich Solutions

- Aluminium Skins,
- Multifunctional Alu Profiles
- Engineering Foam Core
- -Integrated Floor Heating System



Solutions for Mass Transportation and Marine



Solutions for Architecture and Visual Communication

SCHWEITER TECHNOLOGIES



Ventilated Façade Solutions, exterior & interior cladding, CID Applications based on Alucobond Sandwich Panels






Successful Projects using Alucobond (1)



Successful Projects using Alucobond (2)



Successful Projects using Alucobond (3)



Successful Projects using Alucobond (4)



Key Strategy Changes in Progress

Core Materials / Wind

- Secure leading positions in Balsa (ECU/PNG)
- Strengthen market pos. in China (local "JV")
- Expand presence in US (new site in "wind belt")
- Invest in future markets (Brazil, India)
- Push innovations (low resin absorption, new structural foams)

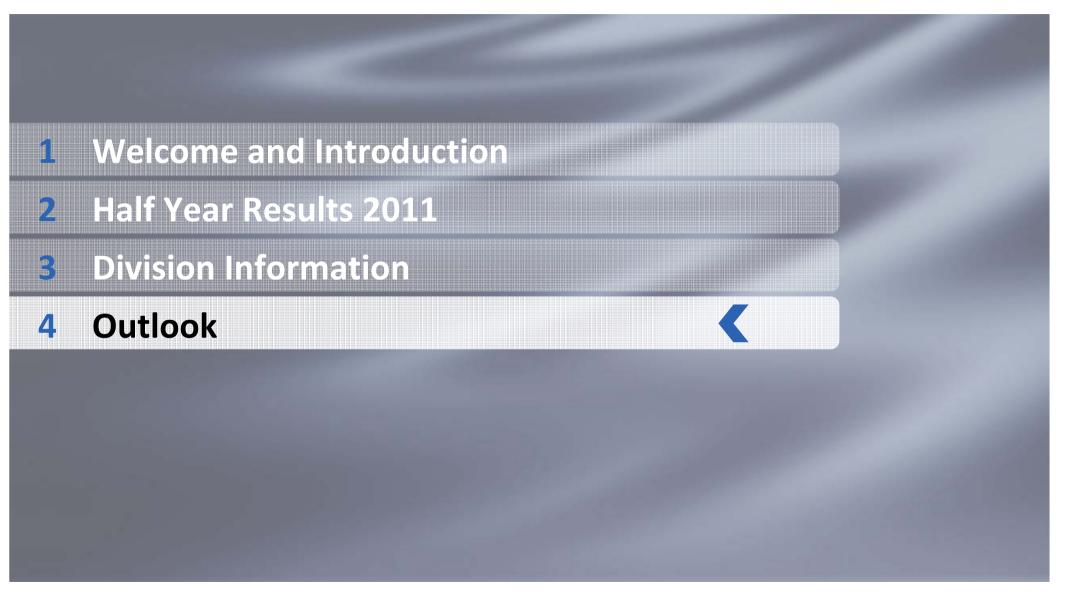
Architecture / Display

- Change from production to radical marketing/ sales orient. (e.g. Architecture centric approach)
- Invest in growth markets in Asia
- Focus on innovation and total solutions (e.g. FR products, decorative fassades)
- Dual branding (high end vs. standard prod.)

Increasing Participation in High-Growth Economies

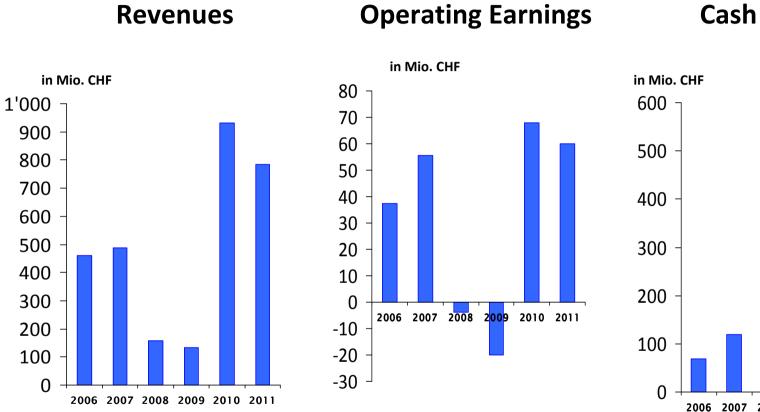


Content



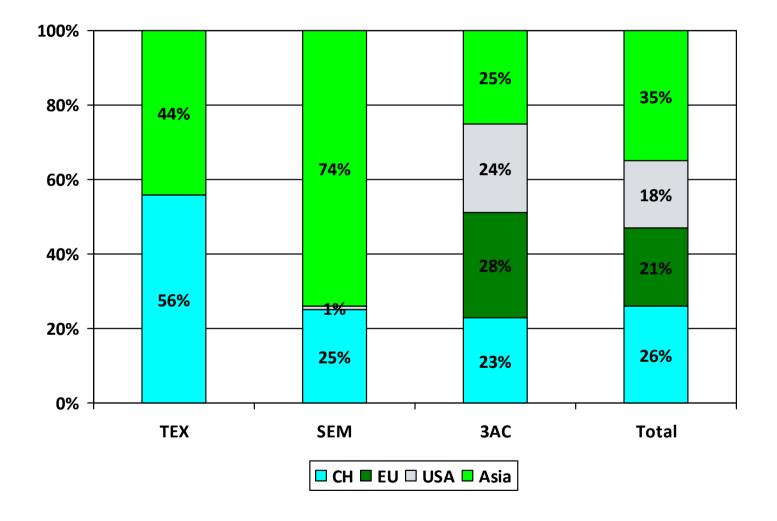
Group Perfomance

SCHWEITER TECHNOLOGIES



 $\begin{array}{c}
0 \\
- \\
0 \\
- \\
0 \\
- \\
2006 \\
2007 \\
2008 \\
2009 \\
2010 \\
2010 \\
2011 \\
2011 \\
2011 \\
2011 \\
2011 \\
2011 \\
2011 \\
2011 \\
2011 \\
2011 \\
2011 \\
2011 \\
2011 \\
2011 \\
2011 \\
2011 \\
2011 \\
2011 \\
2011 \\
2011 \\
2011 \\
2011 \\
2011 \\
2011 \\
2011 \\
2011 \\
2011 \\
2011 \\
2011 \\
2011 \\
2011 \\
2011 \\
2011 \\
2011 \\
2011 \\
2011 \\
2011 \\
2011 \\
2011 \\
2011 \\
2011 \\
2011 \\
2011 \\
2011 \\
2011 \\
2011 \\
2011 \\
2011 \\
2011 \\
2011 \\
2011 \\
2011 \\
2011 \\
2011 \\
2011 \\
2011 \\
2011 \\
2011 \\
2011 \\
2011 \\
2011 \\
2011 \\
2011 \\
2011 \\
2011 \\
2011 \\
2011 \\
2011 \\
2011 \\
2011 \\
2011 \\
2011 \\
2011 \\
2011 \\
2011 \\
2011 \\
2011 \\
2011 \\
2011 \\
2011 \\
2011 \\
2011 \\
2011 \\
2011 \\
2011 \\
2011 \\
2011 \\
2011 \\
2011 \\
2011 \\
2011 \\
2011 \\
2011 \\
2011 \\
2011 \\
2011 \\
2011 \\
2011 \\
2011 \\
2011 \\
2011 \\
2011 \\
2011 \\
2011 \\
2011 \\
2011 \\
2011 \\
2011 \\
2011 \\
2011 \\
2011 \\
2011 \\
2011 \\
2011 \\
2011 \\
2011 \\
2011 \\
2011 \\
2011 \\
2011 \\
2011 \\
2011 \\
2011 \\
2011 \\
2011 \\
2011 \\
2011 \\
2011 \\
2011 \\
2011 \\
2011 \\
2011 \\
2011 \\
2011 \\
2011 \\
2011 \\
2011 \\
2011 \\
2011 \\
2011 \\
2011 \\
2011 \\
2011 \\
2011 \\
2011 \\
2011 \\
2011 \\
2011 \\
2011 \\
2011 \\
2011 \\
2011 \\
2011 \\
2011 \\
2011 \\
2011 \\
2011 \\
2011 \\
2011 \\
2011 \\
2011 \\
2011 \\
2011 \\
2011 \\
2011 \\
2011 \\
2011 \\
2011 \\
2011 \\
2011 \\
2011 \\
2011 \\
2011 \\
2011 \\
2011 \\
2011 \\
2011 \\
2011 \\
2011 \\
2011 \\
2011 \\
2011 \\
2011 \\
2011 \\
2011 \\
2011 \\
2011 \\
2011 \\
2011 \\
2011 \\
2011 \\
2011 \\
2011 \\
2011 \\
2011 \\
2011 \\
2011 \\
2011 \\
2011 \\
2011 \\
2011 \\
2011 \\
2011 \\
2011 \\
2011 \\
2011 \\
2011 \\
2011 \\
2011 \\
2011 \\
2011 \\
2011 \\
2011 \\
2011 \\
2011 \\
2011 \\
2011 \\
2011 \\
2011 \\
2011 \\
2011 \\
2011 \\
2011 \\
2011 \\
2011 \\
2011 \\
2011 \\
2011 \\
2011 \\
2011 \\
2011 \\
2011 \\
2011 \\
2011 \\
2011 \\
2011 \\
2011 \\
2011 \\
2011 \\
2011 \\
2011 \\
2011 \\
2011 \\
2011 \\
2011 \\
2011 \\
2011 \\
2011 \\
2011 \\
2011 \\
2011 \\
2011 \\
2011 \\
2011 \\
2011 \\
2011 \\
2011 \\
2011 \\
2011 \\
2011 \\
2011 \\
2011 \\
2011 \\
2011 \\
2011 \\
2011 \\
2011 \\
2011 \\
2011 \\
2011 \\
2011 \\
2011 \\
2011 \\
2011 \\
2011 \\
2011 \\
2011 \\
2011 \\
2011 \\
2011 \\
2011 \\
2011$

Employees per Region YE 2011 (excl. Ecuador)



Outlook 2012

SSM Textile Machinery

- H1/12 at about H2/11 level
- Asia remains dominant moderate recovery in India and China
- Positive impact expected from innovations and acquisition of Giudici

Ismeca Semiconductor

- Slow start, upturn from Q2/12 onwards expected
- LED continue to grow
- Positive impact from restructuring measures

3A Composites

- Wind business in China remains flat in H1/12. Pressure on margins continues
- Trend of increasing raw material prices stopped positive impact on margins
- Display business in US closely following economic cycles
- Solid outlook for global architecture and European business activities in H1
- Benefits from cost trimming

Disclaimer

This document is for presentation purposes only and should not be construed as an offer, invitation or solicitation to subscribe for purchase or sell any investment and neither it nor anything it contains shall form the basis of any contact whatsoever.

Opinions expressed herein reflect the current judgment of the management of Schweiter Technologies. The presentation contains forward-looking statements that involve risks and uncertainties. The actual result of Schweiter Technologies may differ materially from those anticipated in these forward-looking statements and forecasts as a result of a number of factors.

The management of Schweiter Technologies does not accept any liability whatsoever with respect to the use of this presentation.